

AvatarOn C switches and sockets




Se.com/ae

Life Is On

Schneider

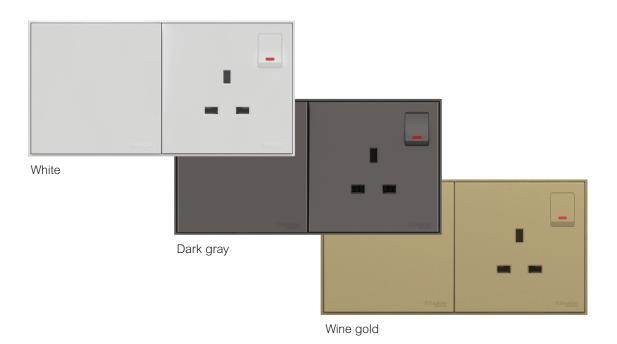
Electric

A style unto itself – AvatarOn C



The **AvatarOn C range** of switches and sockets delivers the latest in design trends. Created by the award-winning designers at Schneider Electric, it exquisitely complements any interior while bringing enhanced functionality.

- Comes in many variants, from single units to five-module frames for more complex uses, and in three different colors to match your interiors.
- **Enhanced functionalities** with USB, TV, and other ports available for even the most discerning homeowner and a soft-clicking sound to avoid disturbing light sleepers.
- **Easy-to-install**, compact modules that fit standard wall boxes, and are designed to meet global as well as local safety and environmental criteria.

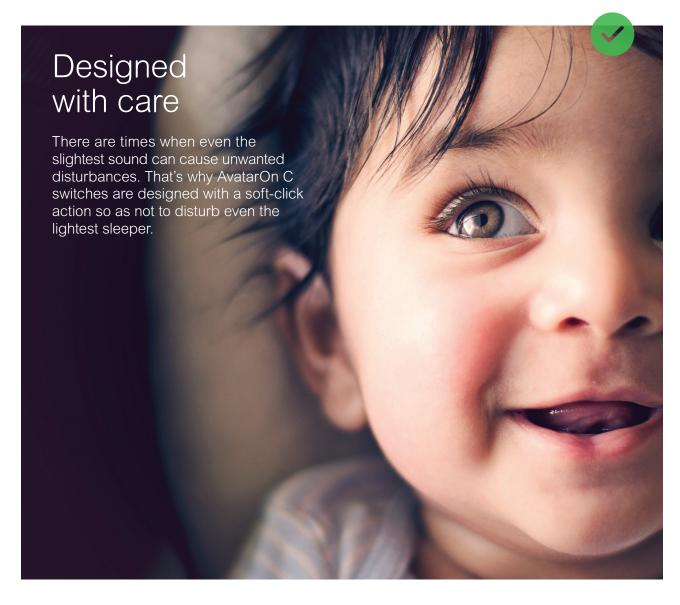



A trendy look with timeless features

Interested in the latest design trends for your home? Look no further.

AvatarOn C switches and sockets have a clean, frameless design which gives them a light, floating feel. The cover plate offers a tactile experience that's soft and slender atop a base that's strong and robust.

All devices are available in three stylish colors and with matte finishes, adding a modern touch to your home's walls.





Advanced functionality for everyday convenience

The AvatarOn C range offers a wide variety of functions for your home, with everything from single switches and sockets to multi-module frames. The range also includes outputs which allow you to connect your TV antennas and Ethernet cables, or control fans and dim lights for extra convenience.

The USB ports are compatible with types A and C inputs and are fully compliant with the latest quick charging standards and protocols. This way you can power up your phone or other devices in no time.



A certified solution with hassle-free installation


AvatarOn C's ingenious design and compact size make it relatively easy to install in a variety of wall boxes, while the large terminal ports in the back make wiring hasslefree. The upshot? A simpler, faster installation for your electrician.

AvatarOn C products also carry the Green Premium[™] ecolabel. Green Premium stands for Schneider Electric's commitment to providing innovative products, solutions, and services that help our customers balance their carbon footprint.



All electrical products are required to comply with International Electrotechnical Commission (IEC) standards, but AvatarOn C goes beyond that. The range is designed and tested to exceed IEC ratings to help make your home future-ready, with enhanced electrical safety.

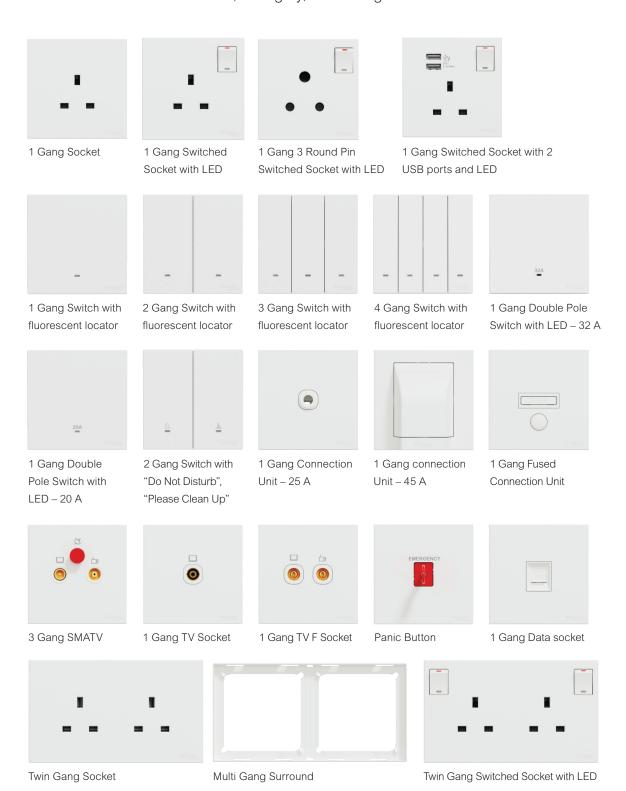




The AvatarOn C range



Available in three colors - white, dark gray, and wine gold.



AvatarOn C Reference List



E8731L1F_WE



E8732L1F_WE

Reference	Description				
Light Switches					
E8731L1F	16AX 250V 1G 1 WAY switch with fluorescent locator				
E8731L2F	16AX 250V 1G 2 WAY switch with fluorescent locator				
E8731MF	16AX 250V 1 gang intermediate switch with fluorescent locator				
E8733L1F	16AX 250V 3G 1 WAY switch with fluorescent locator				
E8733L2F	16AX 250V 3G 2 WAY switch with fluorescent locator				
E8732L1F	16AX 250V 2G 1 WAY switch with fluorescent locator				
E8732L2F	16AX 250V 2G 2 WAY switch with fluorescent locator				
E8734L1F	16AX 250V 4G 1 WAY switch with fluorescent locator				
E8734L2F	16AX 250V 4G 2 WAY switch with fluorescent locator				
E8731BP	10A 250V 1G BELL PRESS switch with fluorescent locator				
E0704PDE	404.050/40				
E8731PRF	10A 250V 1G momentary SW with fluorescent locator				
E8732PRF	10A 250V 2G momentary SW with fluorescent locator				
E8733PRF	10A 250V 3G momentary SW with fluorescent locator				



E8731D20N_WE

Double Pole Switches	
E8731D20N	20A 250V 1 gang double pole switch with LED
E8731D32N	32A 250V 1 gang double pole switch with LED
E8731D45N	45A 250V 1 gang double pole switch with LED



E8731KPB_WE

Control Switches	
E8731KPB	PANIC BUTTON with key reset
E8732CF	10A Mechanical Curtain Switch with fluorescent locator
E8732RD250U	Universal Dimmer with Switch
E8732V400F	Fan Controller Switch



E8715USB_WE

Socket Outlets	
E8715	13A 250V 1 gang Switched Socket
E8715N	13A 250V 1 gang Switched Socket with LED
E87T25	13A 250V 2 gang Switched socket
E87T25N	13A 250V 2 gang Switched Socket with LED
E8715USB	13A 1 gang switch socket with 2.1A 2 port USB,
E8715_15	15A 250V 1 gang Switched Socket
E87T727V	Shaver Socket
E8732ACQUSB	21W A+C, fast charging, USB charger,

 $\ensuremath{^{\star}}$ Use below suffix for the different color options:

_WE - White

_WG - Wine Gold

_DG- Dark Gray

AvatarOn C Reference List



E8730FSG_WE

Reference	Description				
Connection and Control Units					
E8730FSG	13A 250V 1G fused Connection Unit				
E8731TB	25A 250V 1 Gang Connection Unit				
E87554	45A 250V 1 Gang Connection Unit				



E8732RJS4_WE

Telecommunication Access	sories				
E8731RJS4	1 Gang TELEPHONE socket, Keystone				
E8732RJS4	2 Gang TEL socket Keystone				
E8731RJS6	1 Gang RJ45 DATA, CAT6 jack				
E8732RJS6	2 Gang RJ45 DATA, CAT6 jack				
E8731RJSC	1 Gang RJ45 DATA, Faceplate				
E8732RJSC	2 Gang RJ45 DATA Faceplate				
E8731TV	1 Gang TV socket, 750HM, THROUGH-CNN				
E8731TVF	1 Gang CATV socket ,45 DEGREE , F CNN				
E8732TVF	2 Gang TV socket + F CNN				
E8732TVFMM	2G TV Master/FM Socket,				
E8731VC	Volume control, 5W, 8OHM White				
E8731SC	Speaker connection 1 pair White				
E8732HDUSB	HDMI + USB socket White				
E8732TDRJS5	1G TEL+RJ45 DATA, CAT5E, KS ON SHU WP				
E8733SMATV	SMAT TV, FM, F socket				



E8731_26_WE

Blank Plates and Access	ories
E8730TX	2 G BLANK PLATE
E8730X	1G BLANK PLATE
E8731_26	2G multi-surround, WG
E8731_36	3G multi-surround, WG
E8731_46	4G multi-surround, WG
E8731_56	5G multi-surround, WG

 $\ensuremath{^{\star}}$ Use below suffix for the different color options:

_WE - White

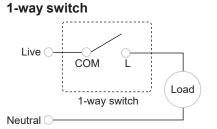
_WG - Wine Gold

_DG- Dark Gray

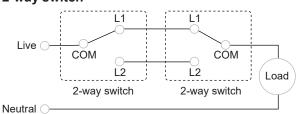
Installation Wiring Diagrams

Switches

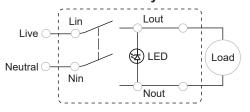




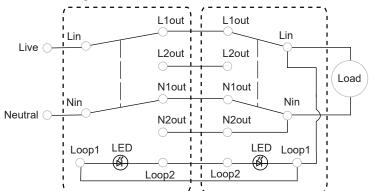
2-way switch



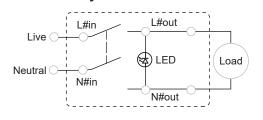
1G 20 A / 32 A / 45 A 1-way switch with LED



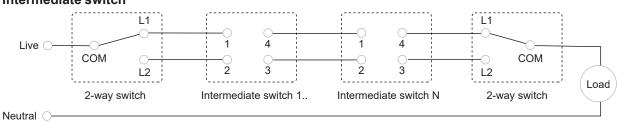
1G 20 A 2-way switch with LED



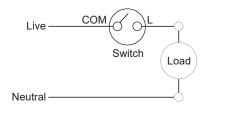
2G 20 A 1-way switch with LED



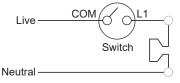
Intermediate switch



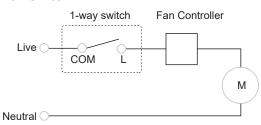
Momentary switch



Bell switch

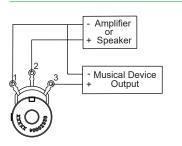


Fan switch

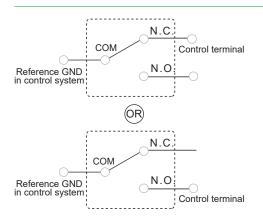


Installation Wiring Diagrams

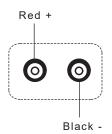
Volume control



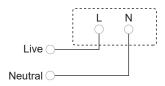
Panic button



Speaker control

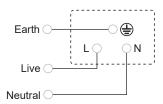


USB socket



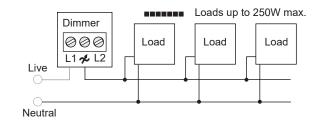
Sockets

3-pin socket

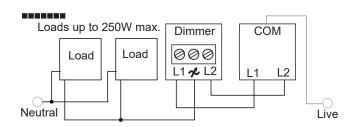


Dimmer

1 way operation

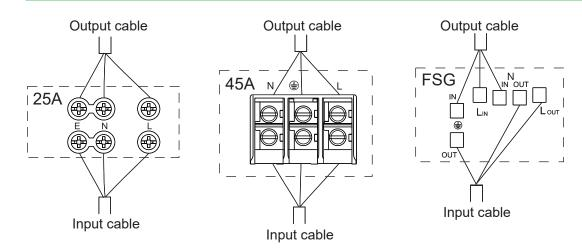


2 way operation

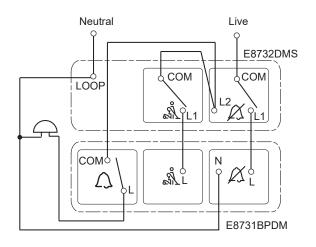


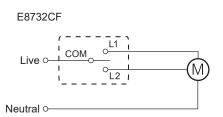
Installation Wiring Diagrams

Connection unit



Hotel accessories





HDMI/USB/Data socket



MODULAR WIRING CONFIGURATION



COLOR CODE	T568B	T568A
White-Blue	5	5
Blue	4	4
White-Orange	1	3
Orange	2	6
White-Green	3	1
Green	6	2
White-brown	7	7
Brown	8	8

Notes



Get inspired with our solutions at schneider-electric.com

Schneider Electric FZE Level 2, Dubai Technology, Entrepreneurship Centre (DTEC), Dubai, United Arab Emirates Phone: + 971 (4) 709 91 00 Fax: + 971 (4) 709 91